



Type 8696 can be combined with...





Type 2301Globe control valve actuator ø 50 mm

Type 2300 Angle-seat control valve actuator ø 50 mm

Compact positioner for integrated mounting on pneumatically operated process valves. Remote setpoint adjustment via a 4-20 mA signal.

A contact-free continuous sensor measures the position of the valve spindle.

Simple installation through automatic tune function and setting through DIP-switch:

- · Close tight function,
- Characteristic curves selection
- Reversal of effective direction
- Switching manual /automatic operation
- Binary input

A software interface can be used for, amongst others, linearisation of the operation characteristics by using free programmable fixed points. The valve position indication is shown through LED components.

As an option an analogue position feedback can be integrated.

Digital electropneumatic Positioner for the integrated mounting on process control valves

- Compact stainless steel design
- Integrated valve position registration
- Easy start-up
- Binary input
- Analogue feedback (option)
- Internal control air channel



Type 2103





Customised adaption

Technical data					
Material					
Body	PPS, stainless steel				
Cover	PC				
Sealing	EPDM				
Power supply	24 VDC +/- 10%				
Ripple	10%, no technical direct current!				
Setpoint setting	4 to 20 mA				
Output resistance	180 Ω				
Control medium	neutral gases, air DIN ISO 8573-1				
Dust concentration	Class 5 (<40µm particle size)				
Particle density	Class 5 (<10mg/m³)				
Pressure condensation point	Cass 3 (<-20°C)				
Oil concentration	Class 5 (<25mg/m³)				
Ambient temperature	0 to +55°C				
Pilot air ports	Push-in connector Ø 6/4 mm, threaded ports G1/8				
Supply pressure	0 to 7 bar 1)				
Actuator system	for single-acting actuators				
Actuator series 23XX/2103	Ø Actuator 50 mm				
Position detection module	Contact-free, wear-free				
Stroke range valve spindle	3 to 28 mm (3 to 45 mm on request)				
Installation	as required, preferably with actuator in upright position				
Protection class	IP 65/67 according to EN 60529 (NEMA4x in preparation)				
Power consumption	< 3.5 W				
Electrical connection					
Multipole connection	M12 (8-pins), stainless steel				
Protection class	3 according to VDE 0580				
Type of protection	II 3 G nA II B T4 II 3 D tD A22 T135°				
Conformity	CE acc. to EMV2004/108/EG				
Options	Analogue position feedback, 4-20mA				
Approval	CSA (in preparation)				

¹⁾ The supply pressure has to be 0,5 - 1 bar above the minimum required pilot pressure for the valve actuator.



Ordering information for TopControl-Control valve systems

A complete TopControl-Control valve system consists of a TopControl Basic Type 8696 and a process valve Type 23XX or 2103 actuator size ø 50 mm. The following information is necessary for the selection of a complete control valve:

- •Item no. of the Positioner TopControl Basic Type 8696 without process valve, see ordering chart on p. 3
- •Item no. of the selected process valve Type 23XX/2103 actuator size ø 50 mm (see separate datasheets, e.g. 2300, 2301, 2103)
- •Note: TopControl control valve system

You order two components and receive a complete assembled and certified valve.

When you click on the orange box "More info." below, you will come to our website for the resp. product where you can download the datasheet.





Ordering chart Type 8696 (other versions on request)

Valve function	Electrical	Analogue feedback	Binary input	Pilot air ports	Item no.	
Actuator size Ø 50 mm						
single-acting	Multipole	No	Yes	Push-in connector Ø 6/4 mm	185 118	
		4 - 20 mA	Yes	Push-in connector Ø 6/4 mm	185 119	
		No	Yes	Threaded ports G1/8	185 120	
		4 - 20 mA	Yes	Threaded ports G1/9	185 121	

Further versions on request



Ordering chart adapter kit

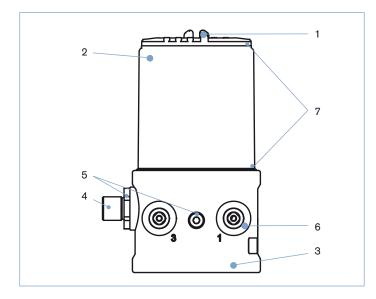
Description	Actuator size	Control function	Item no.
Adapter set for Type 23xx / 2103	Ø 50 mm	NC / NO (A / B)	673 765

Ordering chart accessories

Description	Item no.
M12 socket, 8-pins, 2 m assembled cable	919 061
Silencer G1/8	780 779
Silencer, push-in connector	902 662

burkert

Materials



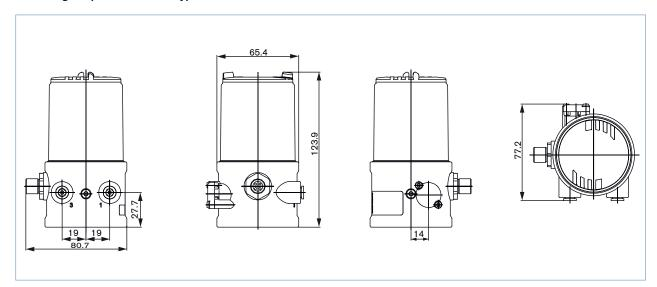
- **Cover** PC
- 2 Body casing Stainless steel
 - Basic body PPS

3

- 4 Plug M12 Stainless steel
- 5 Screws Stainless steel
 - Push-in connector POM/stainless steel
 Threaded ports G1/8 Stainless steel
 - **Sealing** EPDM

Dimensions [mm]

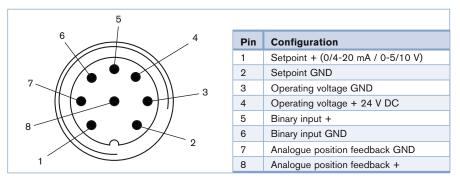
Mounting on process valve Type 23xx / 2103



burkert

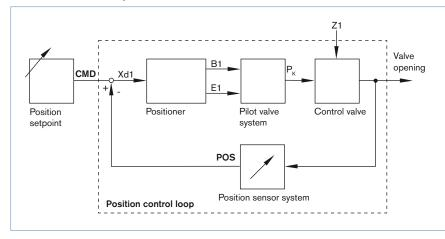
Connection Multipole

Circular connector M12 - 8-pins



Signal flow diagram

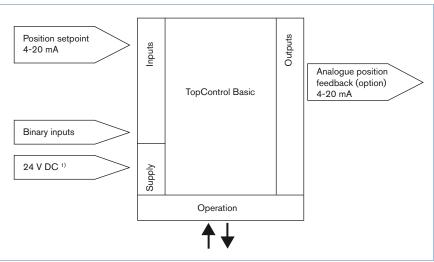
Position control loop



TopControl Basic functions

- Automatic start of the control system
- Linear or progressive characteristic curves selection (DIP-switch); free programmable over Software interface
- Close tight function
- Reversal of effective direction of the setpoint signal
- Switching manual / automatic operation
- Binary input (controller enable)

Schematic diagram of the TopControl Basic



1) The operating voltage is supplied with a 3-wire unit independent from the setpoint signal.

To find your nearest Bürkert facility, click on the orange box $\, \rightarrow \,$

www.burkert.com

In case of special application conditions, please consult for advice.

Subject to alteration.
© Christian Bürkert GmbH & Co. KG

0901/2_EU-en_00895095